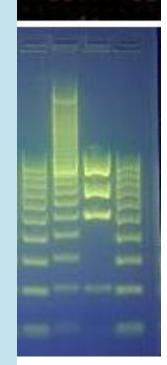




## **ADNI Data and Publications Committee**

Robert C. Green, MD, MPH Chair, ADNI Data and Publications Committee

Professor of Medicine Division of Genetics, Department of Medicine Brigham and Women's Hospital, Broad Institute and Harvard Medical School





# **ADNI DPC Responsibilities**

- Manage access to ADNI data
  - Approve access for each user
  - Require annual renewal for each user
  - Troubleshoot data access for users
- Manage publications that use ADNI data
  - Review each manuscript for compliance
  - Track publications
  - Intervene with journal editors when necessary



## **Investigators Accessing ADNI Data**

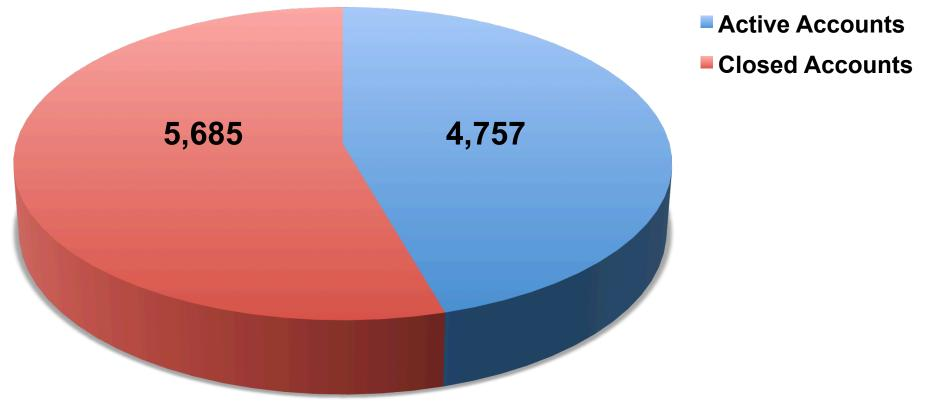
Total Investigators	11,069				
Approved Investigators	10,442				
Disapproved Investigators*	627				

\*Nonsense applications or asked to clarify proposed analysis.



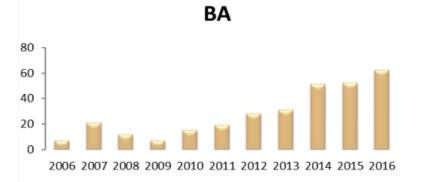
## **Data Applications**

**Approved Accounts (10,442)** 

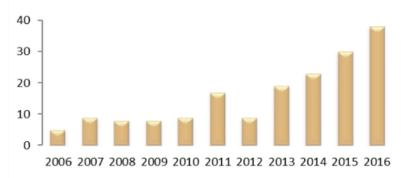




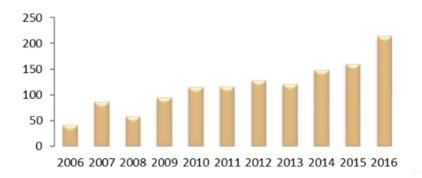
## **Accepted Applicants by Degree and Application Year**

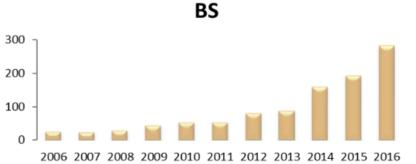


MA

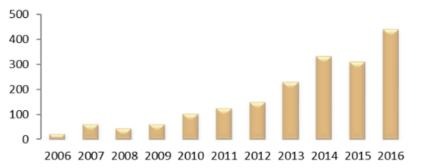


MD





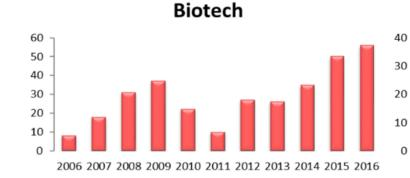
MS



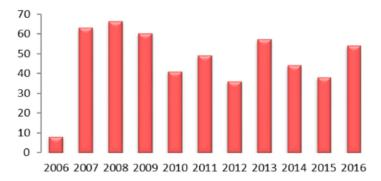
PhD 1000 800 600 400 200 0 2006 2007 2008 2009 2010 2011 2012 2013 2014 2015 2016



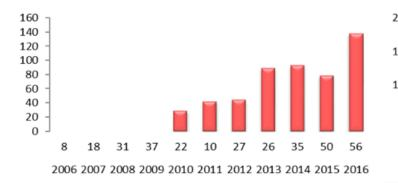
#### **Accepted Applicants by Sector and Application Year**







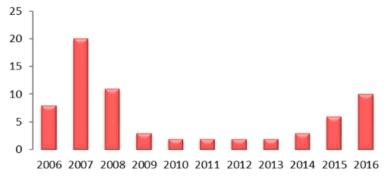
Other



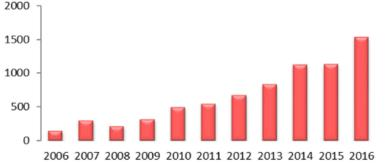


2006 2007 2008 2009 2010 2011 2012 2013 2014 2015 2016

Government



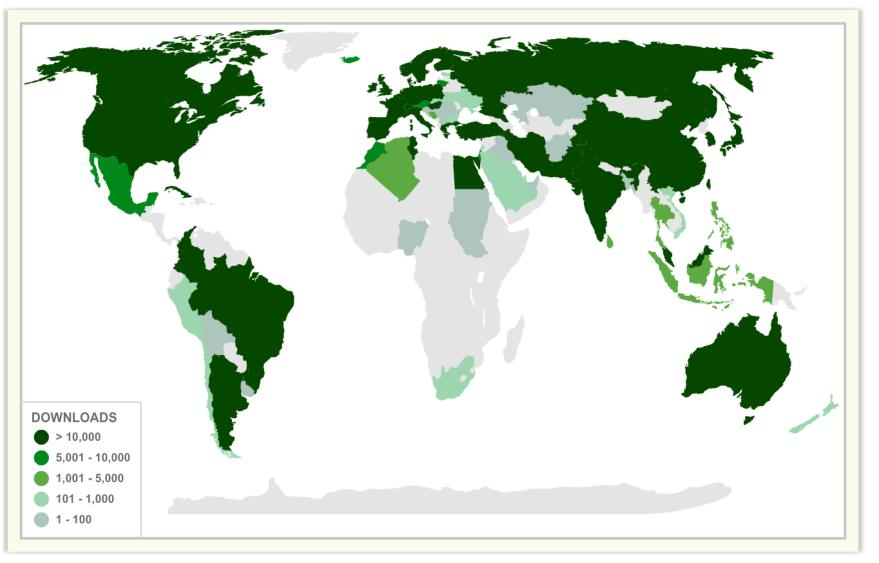
University/Research





## **Countries with ADNI Data Applicants**

ADNI WORLDWIDE DATA DOWNLOAD



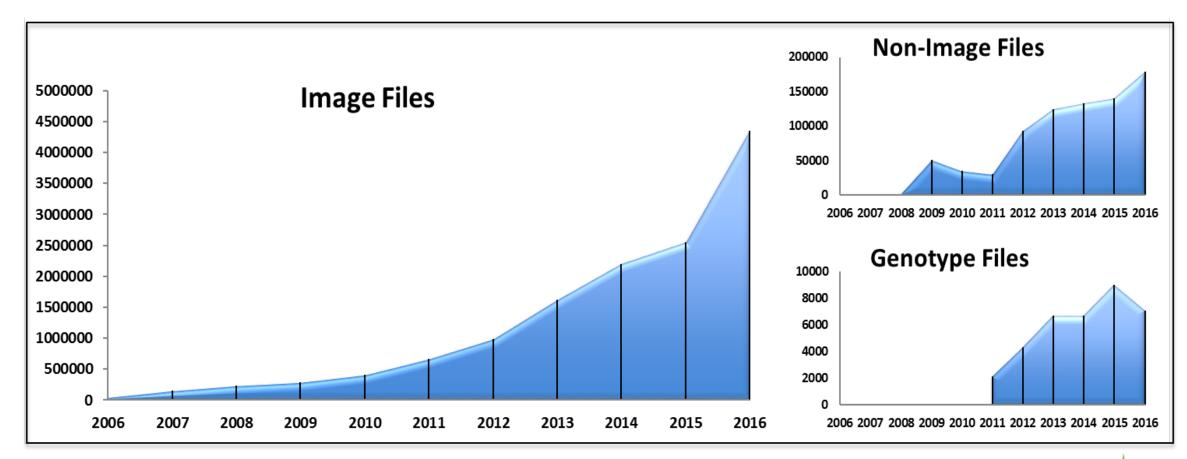


# **Summary of Accepted Applicants Through 2016**

	2006	2007	2008	2009	2010	2011	2012	2013	2014	2015	2016
By Degree											
BA	7	21	12	7	15	19	28	31	51	52	62
BS	27	25	29	44	53	53	80	89	160	192	282
MA	5	9	8	8	9	17	9	19	23	30	38
MS	24	63	45	62	104	126	151	232	334	312	441
MD	42	87	58	95	115	116	128	121	148	160	215
PhD	67	196	174	205	293	328	398	531	609	576	769
By Institution											
Biotech	8	18	31	37	22	10	27	26	35	50	56
Government	5	9	6	8	6	13	13	22	29	21	21
Pharmaceutical	8	63	66	60	41	49	36	57	44	38	54
Scanner Mfg	8	20	11	3	2	2	2	2	3	6	10
University/Research	143	291	212	313	489	543	672	831	1121	1129	1529
Other	0	0	0	0	29	42	44	89	93	78	137
By Continent											
Europe	26	106	73	94	142	160	206	241	307	287	359
Asia	5	36	23	49	105	117	178	253	305	391	626
Africa	0	0	0	6	2	4	7	14	16	14	27
South America	1	2	2	6	8	14	13	21	27	34	33
North America	140	248	226	261	322	343	354	470	644	572	736
Australia+Oceania	0	9	1	5	9	21	35	23	26	24	26
N/A	0	0	1	0	1	0	0	0	0	0	0

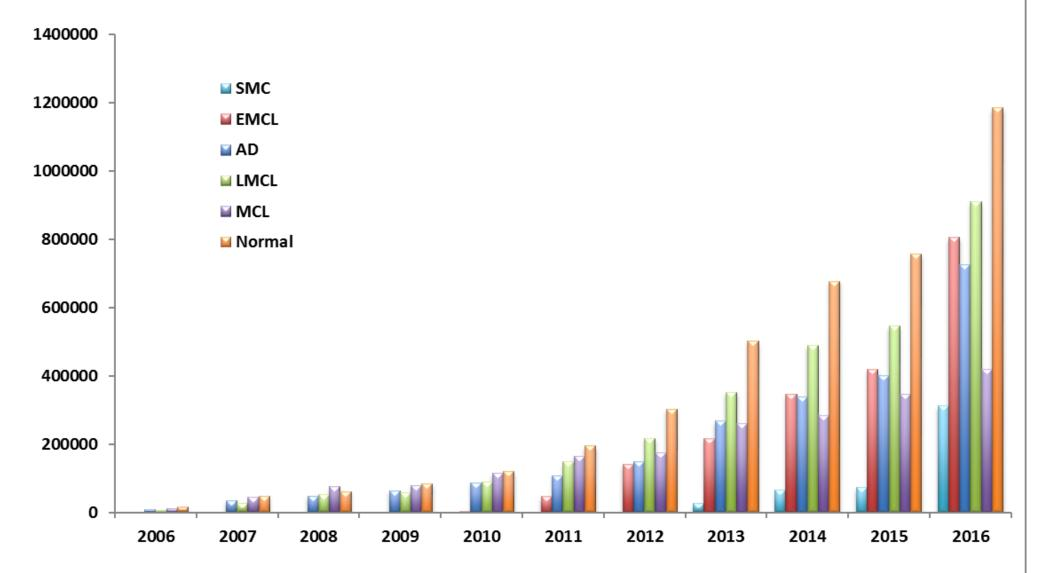


## **Characteristics of Clinical File Downloads by Year**

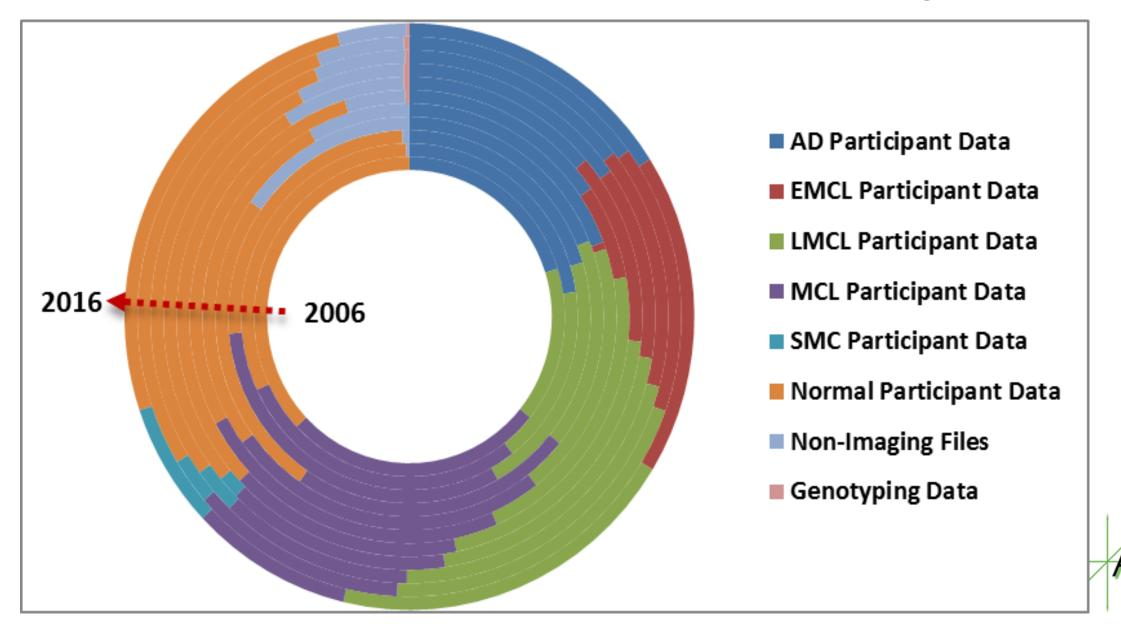




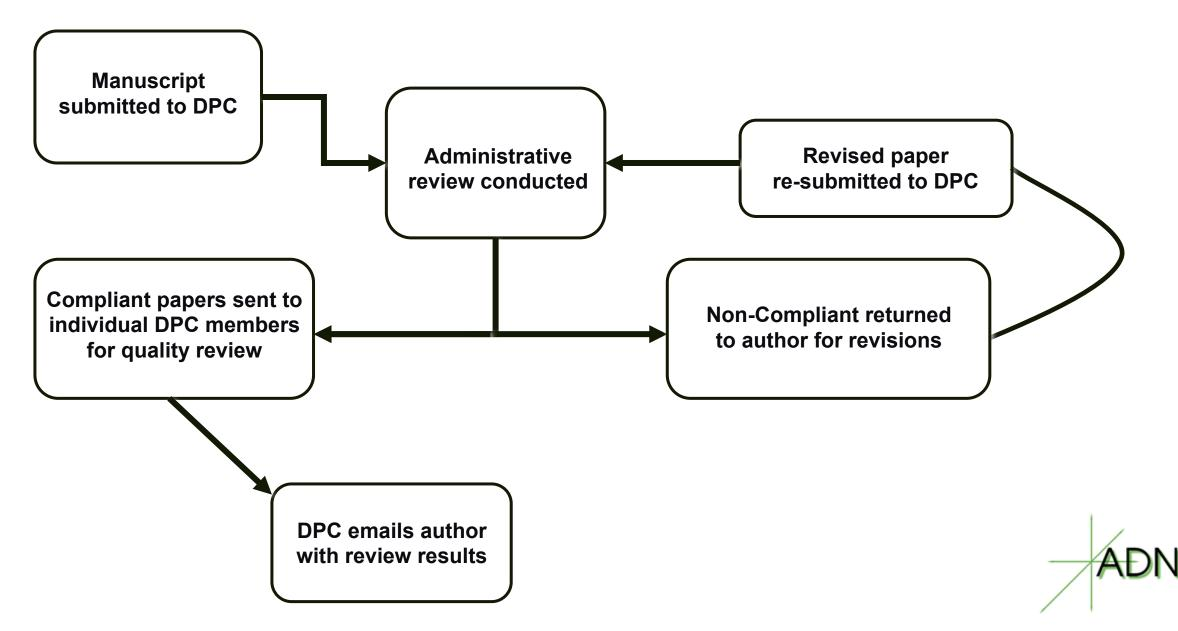
## **Clinical Image Downloads by Year**



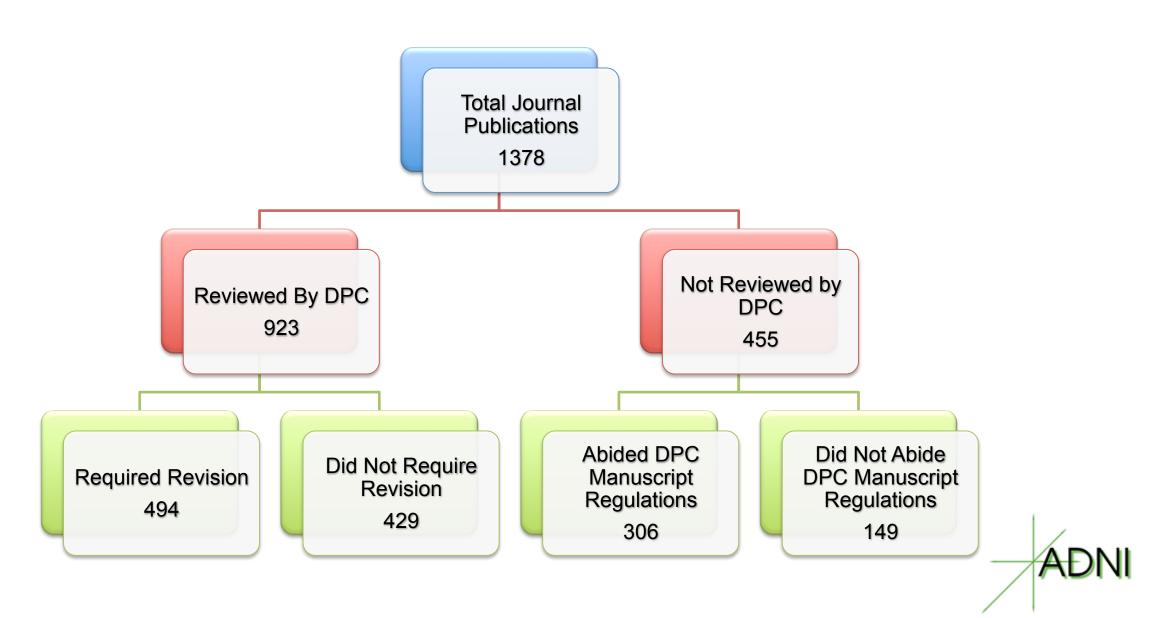
## **Characteristics of File Downloads by Year**



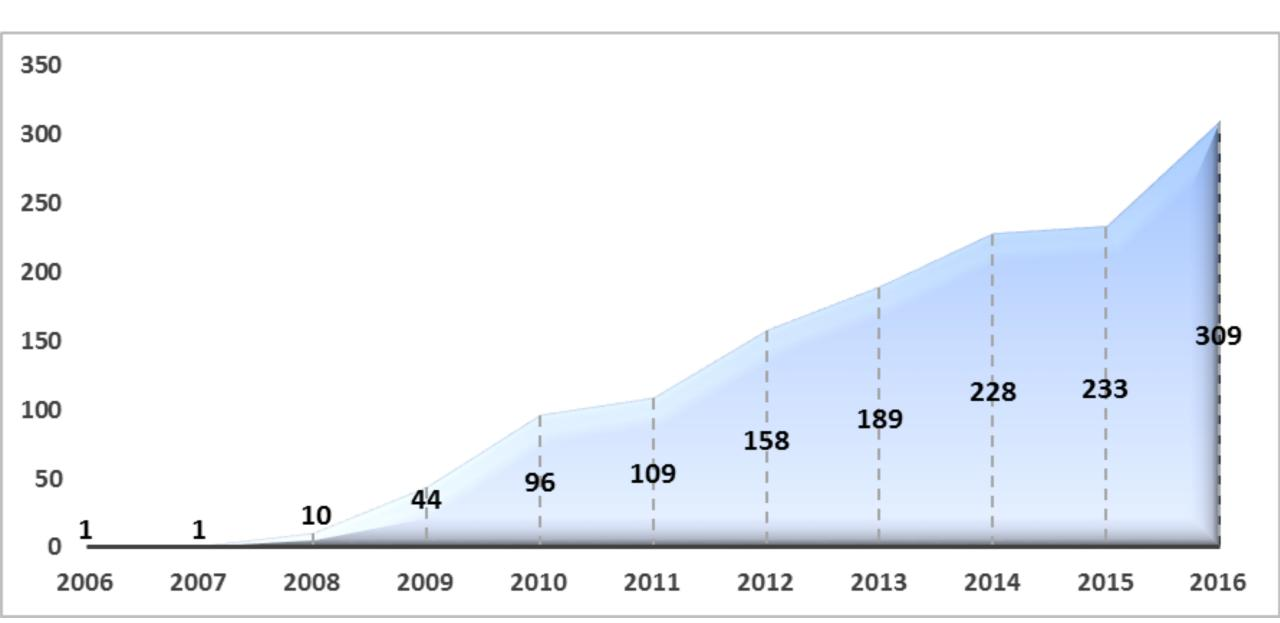
### **Manuscript Submission Procedure**



## **ADNI** Publications



#### **Number of ADNI Publications Each Year**



## **ADNI** Publications

